
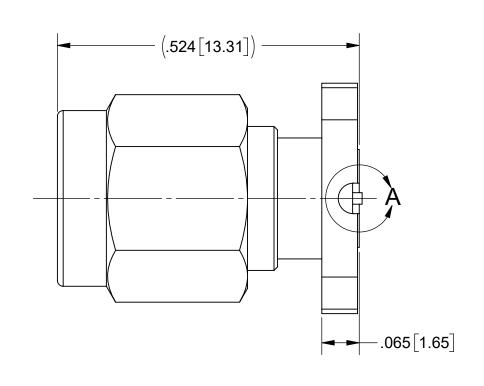
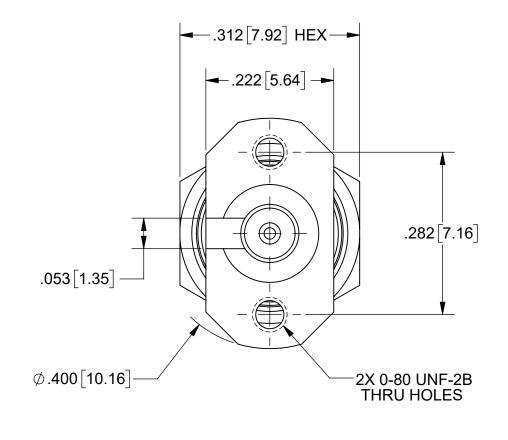
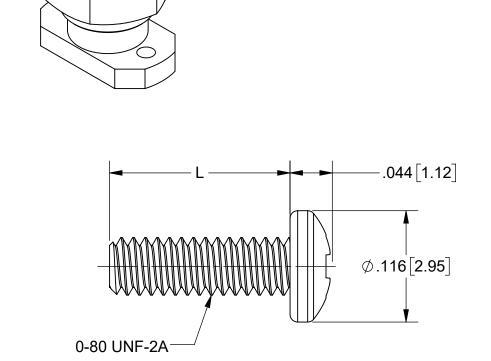
ROHS COMPLIANT

PRODUCT DATA DRAWING









MATERIAL:

BODY &

COUPLING NUT: STAINLESS STEEL PER AMS-5640.

ALLOY UNS S30300, TYPE 1; OR ASTM A582 TYPE 303, COND. A

LOCK RING & CONTACT:

BERYLLIUM COPPER PER ASTM B196,

ALLOY No. UNS C17300, TD04

PTFE PER ASTM D1710, TYPE I, GRADE 1, CLASS B **INSULATOR:**

GASKET: SILICONE RUBBER PER A-A-59588, CLASS 2B, GRADE 60/70

FINISH:

BODY &

COUPLING NUT: PASSIVATED PER AMS-2700

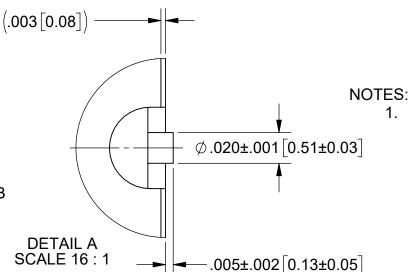
GOLD PER ASTM B488, TYPE II, CONTACT: CODE C, CLASS 1.27, OVER NICKEL

PER AMS-QQ-N-290, CLASS 1, .00005" MIN.

PERFORMANCE:

IMPEDANCE: 50 OHMS

FREQ. RANGE: DC TO 26.5 GHz



1. FOR A FOOTPRINT RECOMMENDATION SPECIFIC TO YOUR PCB, PLEASE CONTACT US AT applications@svmicro.com

SV P/N	DESCRIPTION	PCB THICKNESS	L
SF2911-60973	NO SCREWS	.005 TO .373	N/A
SF2911-60973-1S	INCL. TWO .188 SCREWS	.032 TO .123	.188
SF2911-60973-2S	INCL. TWO .250 SCREWS	.094 TO .185	.250
SF2911-60973-3S	INCL. TWO .438 SCREWS	.282 TO .373	.438

MATERIAL:	SEE NOTES
FINISH:	SEE NOTES
SURFACE AR	^{EA:} N/A
	PROPRIETARY
IS THE SOLE P ANY REPRODU	TION CONTAINED IN THIS DRAWING ROPERTY OF SV MICROWAVE, INC. ICTION IN PART OR AS A WHOLE WRITTEN PERMISSION OF

DIMENSIONS ARE IN INCHES TOLERANCES:		
FRACTIONAL: ±1/64 ANGULAR: X° ±1°0' X°X' +15'		
DECIMAL: .X ±.030 .XX +.010		
.XXX ±.005		
INTERPRET DIMENSIONS AND TOLERANCES PER ASME Y14.5M - 1994		

INTERPRET DIMENSIONS AND TOLERANCES PER ASME Y14.5M - 1994	6) D W 7) R
THIRD ANGLE PROJECTION	
+ 1	(

UNLESS OTHERWISE SPECIFIED
1) ALL DIMENSIONS ARE IN INCHES [MILLIMETERS] 2) ALL DIMENSIONS ARE AFTER PLATING. 3) BREAK CORNERS & EDGES .005 R. MAX. 4) CHAM. 1ST & LAST THREADS. 5) SURFACE ROUGHNESS 63.MIL-STD-10. 6) DIA.'S ON COMMON CENTERS TO BE CONCENTRIC WITHIN .005 T.I.R. 7) REMOVE ALL BURRS

APPROVED:

2) ALL DIMENSIONS ARE AFTER PLATING. 3) BREAK CORNERS & EDGES. 005 R. MAX. 4) CHAM. 1ST & LAST THREADS. 5) SURFACE ROUGHNESS 63: MILSTD-10. 6) DIA: S ON COMMON CENTERS TO BE CONCENTRIC WITHIN. 005 T.I.R. 7) REMOVE ALL BURRS		
DRAWN:	SJ 11/22/19	SIZE
CHECKED:	BNK 11/22/19	

	phenol
MICROW	AVE
www.svmicrowave.com	

SMA PLUG 2 HOLE FLANGE MOUNT

SF2911-60973-XS В BNK 11/22/19 SCALE: 6:1